





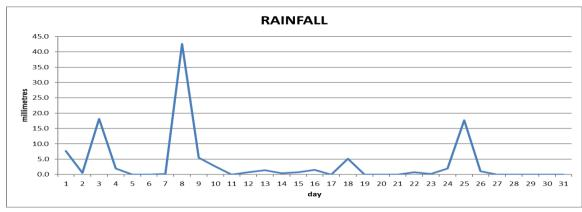
(767) 449 1752/ 266 4490/94




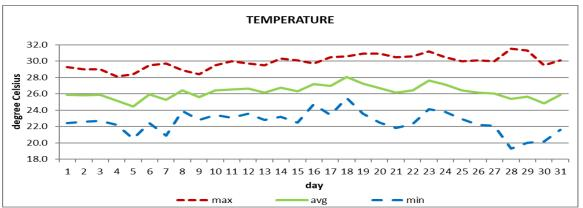



DOUGLAS-CHARLES AIRPORT

March 2024









OTHER

Parameter	Month	Date	Normal	Monthly Historical
Relative humidity	79%			
Cloud cover	5 oktas			
Rainfall				
Rainfall total	110.9mm/ 4.37in			Max: 317.4mm / 12.50in (1995)
Cumulative yearly total	383.6mm/ 15.10in			Min: 27.7mm / 1.09in (1994)
Maximum	42.6mm/ 1.68in	8 th		
Number of rainfall days(≥1mm)	12			
Temperature				
Actual maximum	31.5°C / 90°F	28 th		32.3°C / 90°F (2010)
Actual minimum	19.3°C / 66°F	28 th		17.2°C / 63°F (2000)
Mean maximum	29.9°C / 86°F		28.8°C/ 84°F	30.8°C/ 88°F (2010)
Mean minimum	22.5°C / 73°F		22.3°C/ 72°F	21.0°C/70°F (1987)
Sunshine hours				
Average daily duration	8hrs 24mins		7hrs 36mins	
Highest daily	10hrs 54mins	28 th 29 th		
Percentage received	70%			
Wind				
Direction	130° (south east)			
Speed	7kts / 13km/h			
Maximum gust	27kts / 50km/h	16 th		
Sea-level pressure	1015.6mbs / 29.99inHg		1013mbs	
	DEMARKS: Olimental artical manus			

REMARKS: Climatological normal -30-year average (1991-2020)

The rainfall total was normal. Warmer than usual temperatures were recorded. The Atlantic high-pressure system was the dominant feature. There was 1 thunderstorm day and hazy conditions mid-month.

Doc.ID: PR-CL-PD-R001 Revision No. 000

Doc. Implementation: December 2012